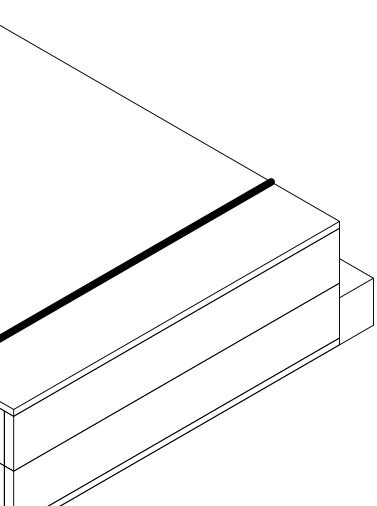
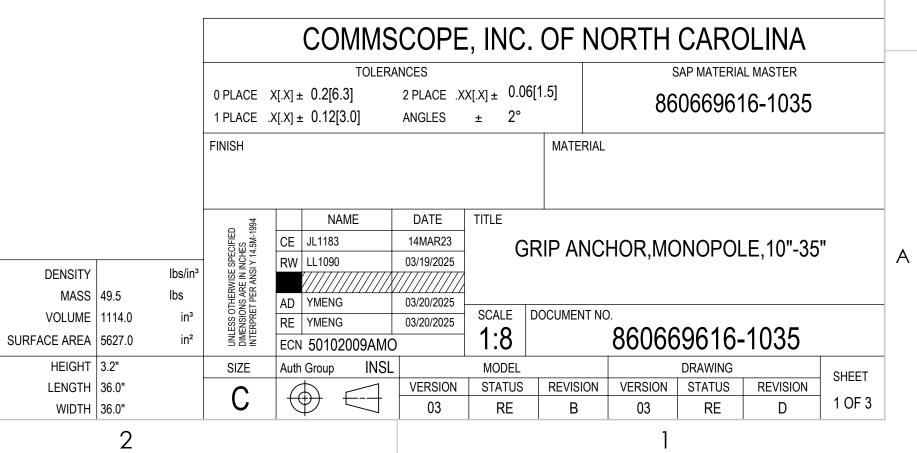
	4		3	
D	 1.0 GENERAL NOTES 1.1 ALL METRIC DIMENSIONS ARE IN BRACKETS [X. X] 1.2 FOR PATENT INFO: https://www.cs-pat.com 2.0 DESIGN NOTES 2.1 ANY HAZARDS OR OBSTRUCTIONS TO THE CLIMBING FACILITY AN IDENTIFIED PRIOR TO INSTALLING THE APPURTENANCE. ADDITIO REQUIRED TO MAINTAIN THE INTEGRITY OF THE SAFETY CLIMB. TEMPORARY AND/OR PERMANENT PRECAUTIONARY MEASURES PRESERVE THE CLIMBING FACILITY AND/OR SAFETY CLIMB 2.2 INSTALL SO AS TO NOT UNNECESSARILY OBSTRUCT THE CLIMBIN FACILITY 2.3 THREADED RODS CAN BE CUT BACK POST INSTALLATION TO PRE PER REQUIREMENTS OF TOWER OWNER 2.4 REVIEWED FOR USE WITH A MINIMUM POLE DIAMETER OF 10" WIT AND A YIELD STRENGTH OF 36 KSI. FOR USE ON THINNER MATERIENGINEERING REVIEW 3.0 MANUFACTURING/SPECIAL REQUIREMENTS 3.1 TIGHTEN ALL BOLTS SECURING FLAT PLATES BY THE TURN-OF-N U-BOLTS USING TURN-OF-NUT METHOD WITH ATTENTION TO LEA EQUAL FORCE ON EACH LEG OF THE U-BOLT 4.0 TEST 5.0 PACKAGING 	NAL PRODUCTS MAY BE DURING INSTALLATION, SHOULD BE TAKEN TO NG PATH OR CLIMBING EVENT OBSTRUCTION AS I'H WALL THICKNESS OF 3/16" IAL REQUIRES ADDITIONAL UT METHOD. TIGHTEN ALL		
	5.1 PACKAGING SHALL MEET COMMSCOPE REQUIREMENTS PER DOC 5.2 PRINTED DOCUMENT TO BE PLACED INSIDE POLYBAG AND THEN 5.3 EXTRA HARDWARE MAY BE SUPPLIED, BAGGED AND SHIPPED			
С				
B				
	NOTE: 1 - MAXIMUM NET CABLE WEIGHT FOR ST	STRAP FOR RE	FERENCE	
·	A- PER EYEBOLT = 1000 LBS B- PER MOUNT = 3000 LBS 2 - MAXIMUM NET CABLE WEIGHT FOR TA A- PER EYEBOLT = 1250 LBS B- PER MOUNT = 3750 LBS 3 - REVIEWED FOR USE WITH A MINIMUM I OF 3/16" AND A YIELD STRENGTH OF 36 KS	POLE DIAMETER OF 10" W		
A	ADDITIONAL ENGINEERING REVIEW		\sim	S

3

	REVISIONS					
REV.		DESCRIPTION	DATE	APPROVED		
A		INITIAL RELEASE	JL1183 14MAR23	YW1045 40163038CMO		
В	EY	UPDATED NOTE: UPDATED MAXIMUM LOAD PER EYEBOLT 1500 LBS WAS 1000 LBS & MAXIMUM LOAD PER MOUNT 4500 LBS WAS 3000 LBS		EB1063 40195295CMO		
С		UPDATED LOAD TAG	LS1146 29MAY24	EB1063 40196768CMO		
D		UPDATED LOADING NOTES		BA1025 50102009AMO		

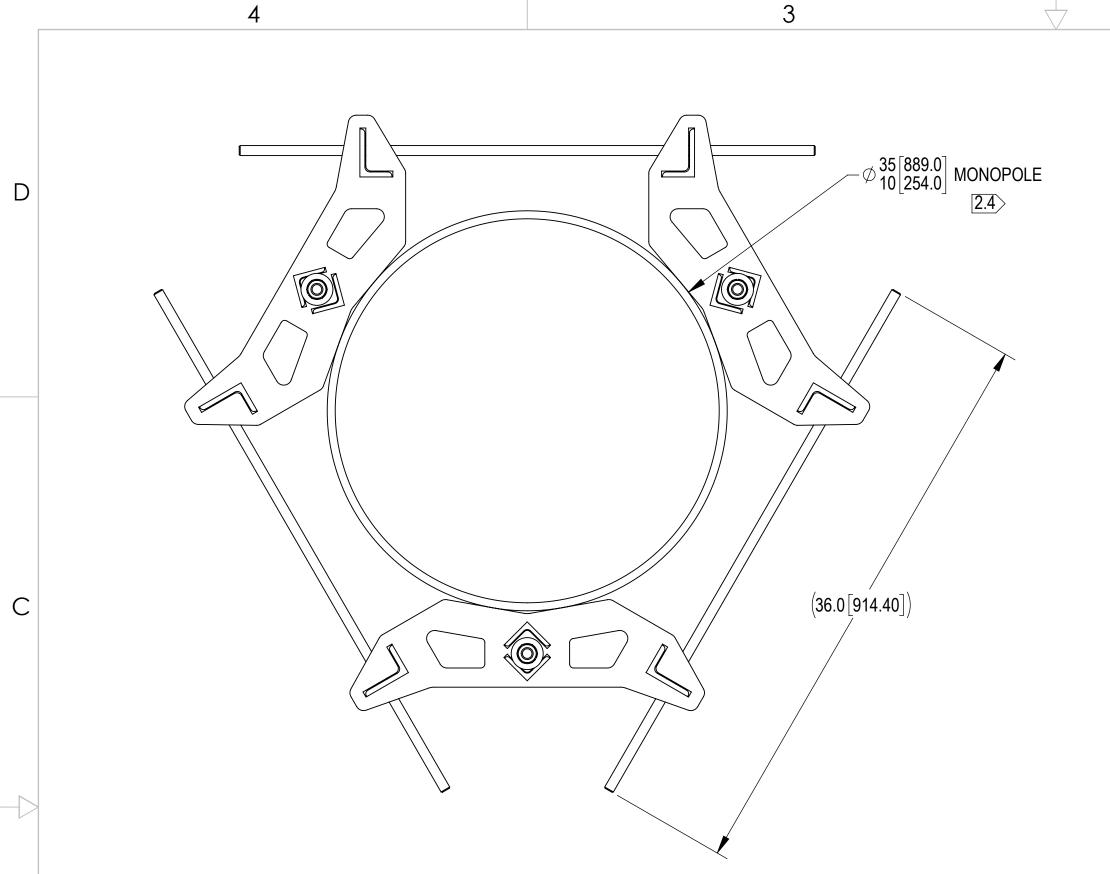


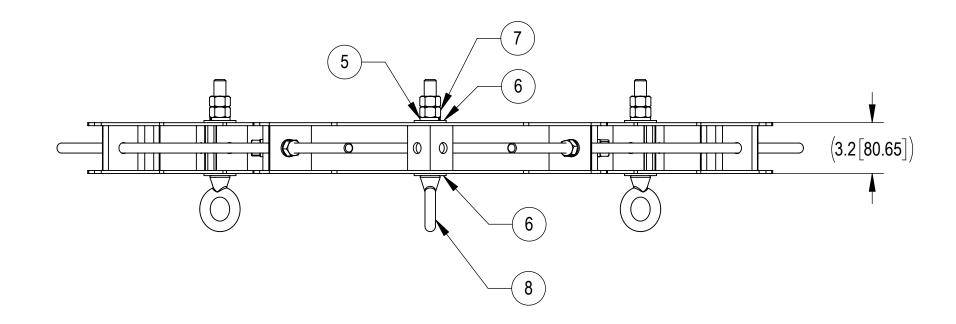
2



В

С



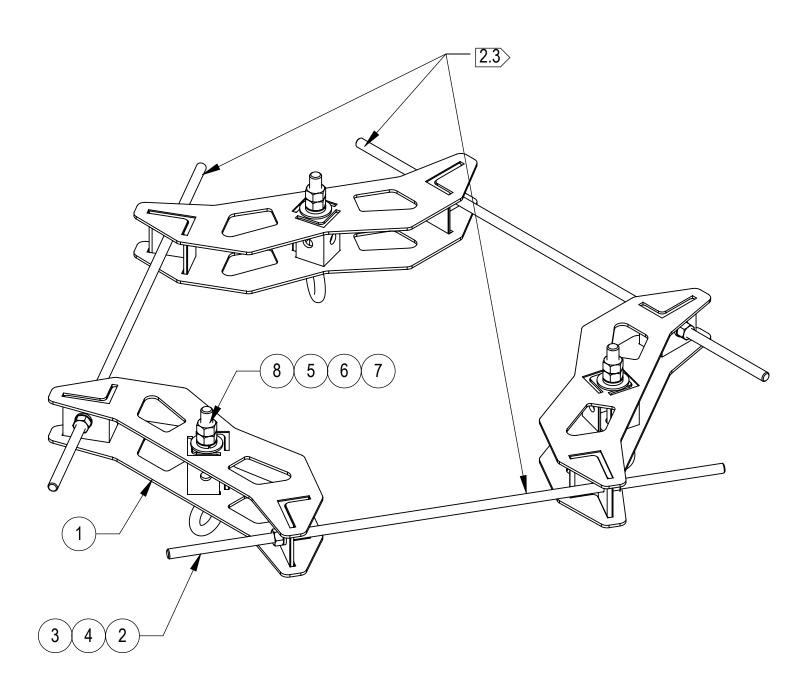


NOTE: 1 - MAXIMUM NET CABLE WEIGHT FOR STRAIGHT POLES: A- PER EYEBOLT = 1000 LBS B- PER MOUNT = 3000 LBS 2 - MAXIMUM NET CABLE WEIGHT FOR TAPERED POLES: A- PER EYEBOLT = 1250 LBS B- PER MOUNT = 3750 LBS 3 - REVIEWED FOR USE WITH A MINIMUM POLE DIAMETER OF 10" WITH WALL THICKNESS OF 3/16" AND A YIELD STRENGTH OF 36 KSI. FOR USE ON THINNER MATERIAL REQUIRES ADDITIONAL ENGINEERING REVIEW

COMPONENT PART NUMBERS PROVIDED FOR ASSEMBLY PURPOSES; INDIVIDUAL COMPONENTS MAY BE SHIPPED AS PARTS WITHIN AN INCLUDED KIT.

	ITEM NO.	PART NUMBER	DESCRIPTION	QTY.	WEIGHT	NOTE NO.
	1	MTC8606-02-00	HG ANCHOR, SECTOR WELDMENT	3	12.45 LBS	
	2	MT-382-36	5/8" X 36" GALV THREADED ROD	3	3.1 LBS	
A	3	GN-05	5/8" GALV HEX NUT	6	0.08 LBS	
	4	GWL-05	5/8" GALV LOCK WASHER	6	0.03 LBS	
	5	GWL-06	3/4" GALV LOCK WASHER	3	0.04 LBS	
	6 GWF-06 3/4" GALV FLAT WASHER		3/4" GALV FLAT WASHER	6	0.10 LBS	
	7	GN-06	3/4" GALV HEX NUT	3	0.15 LBS	
	8	9674-4	BOLT,EYE,3/4X6,STL,GALV	3	0.20 LBS	

В



D

С

В

А

	COMMSCOPE, INC. OF NORTH CAROLINA						
		TITLE					
		GRIP ANCHOR, MONOPOLE, 10"-35"					
		SIZE	SCALE	DOCUMENT			
			1:10	860669616-1035			
		DRAWING		SHEET			
C 2025 CommScope, Inc. Confidentia	C 1 1 1	() [VERSION	STATUS	REVISION	
	onfidential			03	RE	D	2 OF 3
				1			

2

 \square

