

Ultra-Compact Twin Triplexer PCS/AWS/2496-2700MHz, NEX10 connectors

- BTS-to-feeder and feeder-to-antenna application
- Miniature NEX10™ series connector for superior PIM and compact size
- dc/AISG blocking on all ports
- Suitable for space limited applications like Metro Cell, Lamp Pole, Concealment Solution and Macro Site
- Ideal for small cell applications

Product Classification

Product Type Triplexer

General Specifications

ColorGrayCommon Port LabelCOMModularity2-Twin

MountingPole | WallMounting Pipe HardwareBand clamps (2)RF Connector InterfaceNEX10 FemaleRF Connector Interface Body StyleLong neck

Dimensions

 Height
 87 mm | 3.425 in

 Width
 135 mm | 5.315 in

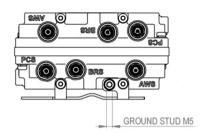
 Depth
 67 mm | 2.638 in

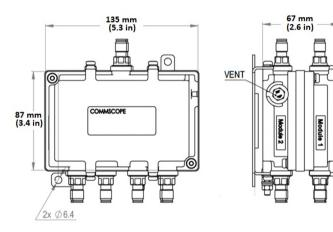
 Ground Screw Diameter
 5 mm | 0.197 in

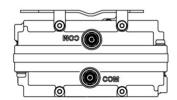
 Mounting Pipe Diameter Range
 42.6-122 mm

Outline Drawing









Electrical Specifications

Impedance 50 ohm

License Band, Band PassAWS 1700 | AWS 2000 | DCS 1800 | IMT 2100 | IMT 2600 | PCS

1900 | TDD 2600

Electrical Specifications, dc Power/Alarm

dc/AISG Pass-through Method No dc/AISG pass-through

Lightning Surge Current 5 kA

Lightning Surge Current Waveform 8/20 waveform

Electrical Specifications

Sub-module 1 | 2 1 | 2 1 | 2

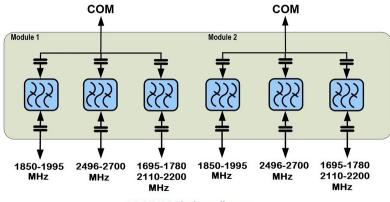
ANDREW® an Amphenol company

Branch	1	2	3
Port Designation	PCS	AWS	BRS
License Band	PCS 1900, Band Pass	AWS 1700, Band Pass AWS 2000, Band Pass	TDD 2600, Band Pass IMT 2600, Band Pass

Electrical Specifications, Band Pass

Frequency Range, MHz	1850-1995	1695-1780 2110-2200	2496-2700
Insertion Loss, maximum, dB	0.35	0.3	0.3
Total Group Delay, maximum, ns	15	15	8
Return Loss, typical, dB	20	20	20
Isolation, minimum, dB	35	35	35
Input Power, RMS, maximum, W	85	85	85
Input Power, PEP, maximum, W	1000	1000	1000
3rd Order PIM, typical, dBc	-155	-155	-155
3rd Order PIM Test Method	Two +43 dBm carriers	Two +43 dBm carriers	Two +43 dBm carriers

Block Diagram



* DC/AISG Block on all ports

Environmental Specifications

Operating Temperature $-40 \,^{\circ}\text{C} \text{ to } +65 \,^{\circ}\text{C} \left(-40 \,^{\circ}\text{F to } +149 \,^{\circ}\text{F}\right)$

Relative Humidity Up to 100%

Corrosion Test Method IEC 60068-2-11, 30 days
Ingress Protection Test Method IEC 60529:2001, IP67

Packaging and Weights



Included Mounting hardware

Mounting Hardware Weight 0.16 kg | 0.353 lb

Volume 1.05 L

Weight, without mounting hardware 1.25 kg | 2.756 lb

